Kidney failure in Kentucky: 2024

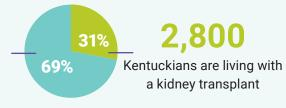


Overview of kidney failure in Kentucky

9,155
Kentuckians are living with kidney failure



6,355
Kentuckians are on dialysis





LEADING CAUSES OF KIDNEY FAILURE

Percentage of kidney failure cases caused by diabetes





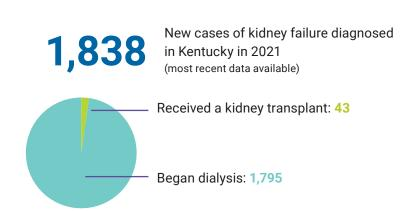
44%

Percentage of kidney failure cases caused by high blood pressure





29%



The total number of Kentuckians living with kidney failure has increased by 25% since 2011.

Kidney transplants in Kentucky



ONLY ABOUT 1 IN 4 KENTUCKIANS ON THE KIDNEY TRANSPLANT WAITING LIST RECEIVED A TRANSPLANT IN 2023.



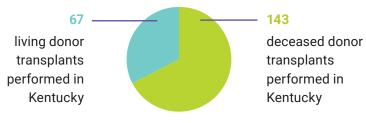
861

Kentuckians are on the kidney transplant waiting list*



210

transplants performed in Kentucky in 2023, a **25% increase** from 2013





Compared to 2013, there was a **86% increase** in living donor kidney transplants

Health disparities in kidney failure

KIDNEY FAILURE HAS A DISPROPORTIONATE IMPACT ON PEOPLE OF COLOR. COMPARED TO WHITE AMERICANS, THE LIKELIHOOD OF DEVELOPING KIDNEY FAILURE IS:



greater for Black Americans



greater for American Indians



greater for Asian Americans



greater for people of Hispanic/Latino ethnicity than people of non-Hispanic/Latino ethnicity.

THE AMERICAN KIDNEY FUND (AKF) PROVIDES FINANCIAL ASSISTANCE TO:

 $\frac{1}{2}$ out $\frac{1}{2}$

White Americans with kidney failure

 $\frac{1}{2}$ out $\frac{1}{2}$

Black Americans with kidney failure

out of 10

Hispanic/Latino Americans with kidney failure

Why people with kidney failure need financial assistance from AKF:

Kidney failure is a disability. Dialysis is life support. Treating kidney failure and its comorbidities is more consuming than a full-time job: more than 80% of people on dialysis cannot work.



938

Kentuckians on dialysis and living with transplants received grants from AKF in 2023 to pay for their insurance premiums and other health care-related costs not covered by insurance.



\$2,954,767

in charitable assistance from AKF ensured that low-income Kentucky dialysis and transplant patients could afford their lifesaving health care in 2023.



INSURANCE
BREAKDOWN OF
AMERICANS WHO
RECEIVED CHARITABLE
PREMIUM ASSISTANCE
FROM AKF IN 2023

Medicare Part B: 44.6%

Medigap: 23.4%

Employer group health plans (including COBRA): 17.2%

Medicare Advantage: 1.4%