Kidney failure in Maryland: 2024



Overview of kidney failure in Maryland

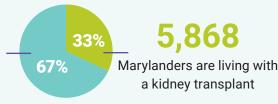
17,784

Marylanders are living with kidney failure



11,916

Marylanders are on dialysis





LEADING CAUSES OF KIDNEY FAILURE

Percentage of kidney failure cases caused by diabetes





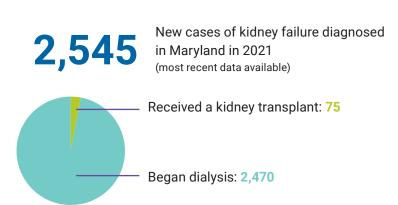
44%

Percentage of kidney failure cases caused by high blood pressure





29%



The total number of Marylanders living with kidney failure has increased by 29% since 2011.

Kidney transplants in Maryland



ONLY ABOUT 1 IN 4 MARYLANDERS ON THE DNEY TRANSPLANT WAITING LIST RECEIVED A TRANSPLANT IN 2023.



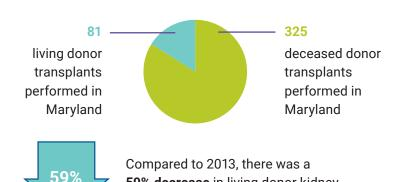
1,686

Marylanders are on the kidney transplant waiting list*



406

transplants performed in Maryland in 2023, a 21% decrease from 2013



transplants

59% decrease in living donor kidney



Health disparities in kidney failure

KIDNEY FAILURE HAS A DISPROPORTIONATE IMPACT ON PEOPLE OF COLOR. COMPARED TO WHITE AMERICANS, THE LIKELIHOOD OF DEVELOPING KIDNEY FAILURE IS:



greater for Black Americans



greater for American Indians



greater for Asian Americans





greater for people of Hispanic/Latino ethnicity than people of non-Hispanic/Latino ethnicity.

THE AMERICAN KIDNEY FUND (AKF) PROVIDES FINANCIAL ASSISTANCE TO:

 $\frac{1}{2}$ out $\frac{1}{2}$

White Americans with kidney failure

 $\frac{1}{2}$ out $\frac{1}{2}$

Black Americans with kidney failure

out of 10

Hispanic/Latino Americans with kidney failure

Why people with kidney failure need financial assistance from AKF:

Kidney failure is a disability. Dialysis is life support. Treating kidney failure and its comorbidities is more consuming than a full-time job: more than 80% of people on dialysis cannot work.



1,758

Marylanders on dialysis and living with transplants received grants from AKF in 2023 to pay for their insurance premiums and other health care-related costs not covered by insurance.



\$6,260,897

in charitable assistance from AKF ensured that low-income Maryland dialysis and transplant patients could afford their lifesaving health care in 2023.



INSURANCE
BREAKDOWN OF
AMERICANS WHO
RECEIVED CHARITABLE
PREMIUM ASSISTANCE
FROM AKF IN 2023

Medicare Part B: 44.6%

Medigap: 23.4%

Employer group health plans (including COBRA): 17.2%

Medicare Advantage: 1.4%